Features/Benefits

- Overtravel up to 1.4 mm
- Permanent actuation possbile
- Designed for low-level switching

Typical Applications

- Off-road transportation
- Industrial electronics
- Joysticks
- Medical equipment





Construction

FUNCTION: momentary DISTANCE BETWEEN BUTTON CENTERS:

min. 11 (0.433) TERMINALS: PC pins, tinned

MOUNTING: Locating pins; K12P additionally with

snap-in housing

Mechanical

TOTAL TRAVEL: 1.5 mm, 2 mm SWITCHING TRAVEL: 0,6 mm *

OPERATING FORCE: 1.5 N OD without snap-point as detector

switch

Packaging

Bulk in boxes of 300 pieces

Electrical

SWITCHING POWER MIN./MAX.: 0.02mW/3 W
SWITCHING VOLTAGE MIN./MAX.: 2 V DC / 30 V DC
SWITCHING CURRENT MIN./MAX.: 10 mA /100 mA
DIELECTRIC STRENGTH (50 Hz, 1 min): ≥ 500 V

OPERATING LIFE with max. switching power: ≥ 10⁶ operations

CONTACT RESISTANCE: Initial $\leq 50 \text{ m}\Omega$ INSULATION RESISTANCE: $\geq 10^{10} \Omega$

BOUNCE TIME: ≤ 1 ms

Operating speed 100 mm/s (3.94/s)

Environmental

OPERATING TEMPERATURE: -40°C to 85°C. STORAGE TEMPERATURE: -40°C to 95°C.

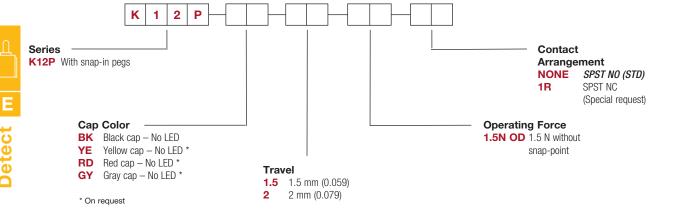
Process

SOLDERABILITY:

Wave soldering, compatible with lead free soldering profile Hand soldering, 350°C

Build-A-Switch

To order, simply select desired option from each category and place in the appropriate box. Available options are shown and described on the next page. For additional options not shown in catalog, consult Customer Service Center.



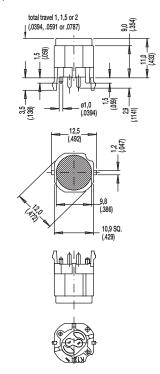


^{*} Additional switching travel (with pre-travel) available by request

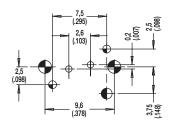
High Performance Detect Switches

SERIES

K12P with snap in



PCB LAYOUT, MOUNTING SIDE





center of actuation area (notice LED)

Hole	Ø	Without LED	Description	Terminal Section	Surface
•	1,7 (.069)	2x	snap-in		
•	1,6 (.062)	1x	coding hole (L,M,N)		
\$	1,1 (.043)	2x	center hole		Sn
+	0,9 (.035)	2x	switch	0.7 x 0.2 (.028 x .081)	Sn







D-49

First Angle Projection